FND-157XX00GW Range

0.7" (18 mm) 5 x 7 Dot Matrix Display

Features:

- High dot intensity
- Wide viewing angle
- Range of colours
- Grey face colour
- White dot colour

Available options:

- Alternative face and dot colour
- Long terminal pins
- Alternative emitting colour
- Low current version

Dot layout Product not shown actual size



Electro / Optical Characteristics - $I_F = 20 \text{ mA}$ (* HE Blue - $I_F = 10 \text{ mA}$) $T_a = 25^{\circ} \text{ C}$

Part Number		Emitting Colour	Wavelength Peak λ _P	Forward Voltage V _F		Luminous Intensity I _V	
Column Cathode				typical	max	min	typical
FND-1571L00GW	FND-1572L00GW	GaAlAs Red	660	1.85	2.00	-	24
FND-1571300GW	FND-1572300GW	HE Red	640	2.05	2.50	-	6
FND-1571Y05300GW	FND-1572Y05300GW	Yellow	591	2.05	2.40	-	36
FND-1571200GW	FND-1572200GW	Green	568	2.10	2.50	-	12
FND-1571B0500GW	FND-1572B0500GW	* HE Blue	465	3.70	4.00	-	8
FND-1571B0100GW	FND-1572B0100GW	Blue	428	3.80	4.50	-	5
Units			nm	V		mcd / dot (matrix average)	

Maximum Ratings $T_a = 25^{\circ} C$ (Derate above 25° C)

Characteristic	Condition		Symbol	Rating	Units
Pulse Forward Current	0.1 duty cycle @ 1KHz	(HE Blue)	I _{FP}	100 (35)	mA
DC Forward Current		(HE Blue)	١ _F	25 (15)	mA
Reverse Voltage	I _R = 10 μA		V _R	5	V
Operating Temperature			T _{opr}	- 25 to + 80	° C
Storage Temperature			T _{stg}	- 30 to + 85	° C
Lead soldering temperature 1.6 mm from body - max 3 seconds				260	° C

Note

Industry standard procedures regarding static must be observed when handling product produced with blue die material.

It is the responsibility of the customer to verify the suitability of the product for the application.

 Forge Limited The Old Railway, Princes Street, Ulverston, Cumbria, LA12 7NQ United Kingdom.

 Tel: +44 (0)1229 580000.
 Email: info@forge-europa.co.uk
 Website: www.forge-europa.co.uk

No representation, warranty, responsibility or liability is or will be accepted by Forge Europa Limited in relation to the accuracy or completeness of any information it provides. It is the responsibility of the customer to verify the suitability of the product for its application. All design work supplied by Forge Europa Limited is to be assumed confidential and is the sole property of Forge Europa Limited. It must not be used, copied or disclosed to any third party without the prior written consent of Forge Europa Limited. All contracts are subject to Forge Europa Limited's General Terms and Conditions of Trading which can be found at www.forge-europa.co.uk

Issue 04

Page 1 of 2

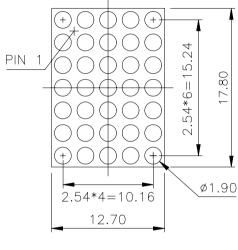
09.15


FND-157XX00GW Range

0.7" (18 mm) 5 x 7 Dot Matrix Display

Package Outline

Column Cathode





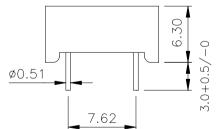
COL. 1

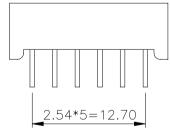
2

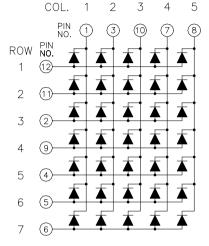
3 4

5

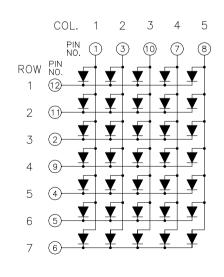
ROW







Column Anode



Tolerance ± 0.25 mm unless stated



Forge Limited The Old Railway, Princes Street, Ulverston, Cumbria, LA12 7NQ United Kingdom. Tel: +44 (0)1229 580000. Email: info@forge-europa.co.uk Website: www.forge-europa.co.uk No representation, warranty, responsibility or liability is or will be accepted by Forge Europa Limited in relation to the accuracy or completeness of any information it provides. It is the responsibility of the customer to verify the suitability of the product for its application. All design work supplied by Forge Europa Limited is to be assumed confidential and is the sole property of Forge Europa Limited. It must not be used, copied or disclosed to any third party without the prior written consent of Forge Europa Limited. All contracts are subject to Forge Europa Limited's General Terms and Conditions of Trading which can be found at www.forge-europa.co.uk

Issue 04